




FOOD SYSTEMS

A food system is everything from field to fork and back again.

A healthy and sustainable food system encompasses the goals of social **equity** and human health, economic vitality, and environmental health.

TABLE OF CONTENTS

- 1. Introduction
- 2. Milestones
- 3. Policy Changes
- 4. Annual Food Metrics
- 5. Supporting Maps & Charts



INTRODUCTION

Make Food Not lope The Detroit food system is still reeling from the COVID-19 pandemic with hunger and food insecurity still widespread, but there are numerous new developments and new partnerships to celebrate.

etroit Food Policy Council

Food provider Government Nonprofit DETROIT Food Metrics Report 2022

New Construction

Despite the pandemic, Detroit's local food system and specifically Black-owned food retailers broke ground on new locations.

Linwood Fresh Market (opened 2022)

A former nurse plans to transform a small format store into a healthy grocery. The 1,800 sq ft space will have fresh food, including healthy grab-and-go meals.

Neighborhood Grocery (expected 2023)

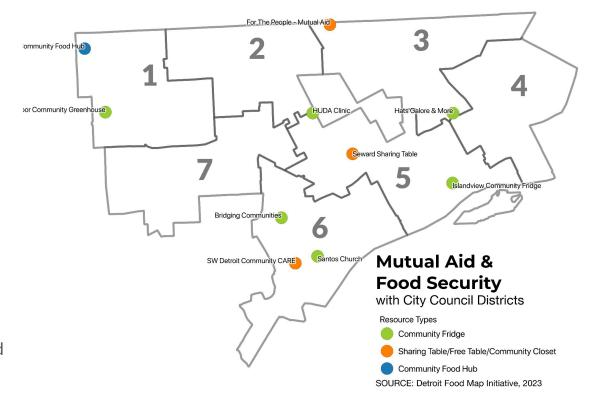
A crowdfunding effort will flip a former 6,000 sq ft liquor store into a space that will offer fresh and healthy food options.

Detroit Food Commons (expected 2024)

Led by the Detroit Black Community Food Security Network (DBCFSN), the 34,000 sq ft, 2-story location will include a food cooperative, commercial kitchen, meeting and event spaces.

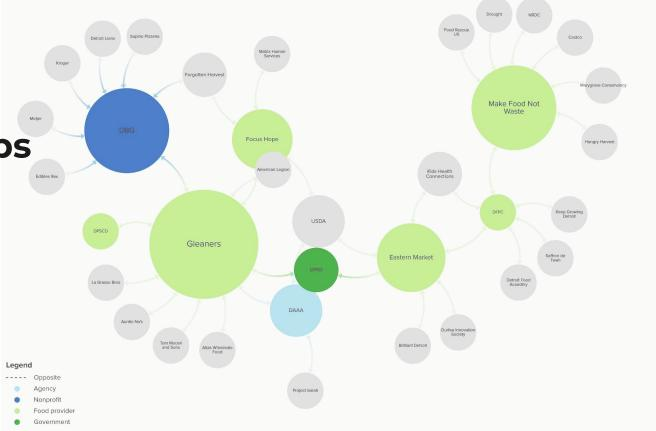
Hunger, COVID, and Mutual Aid

Detroit's hunger crisis is far from over. Pandemic benefits reduced the burden significantly, but now many families and elderly residents are falling back into regular food insecurity as benefits end. In some communities mutual aid has filled the gaps.



New Partnerships

The response to the COVID-19 pandemic led to many new and strengthened partnerships within Detroit's food system. Some new partners joined as food providers who had never filled that role before



2.

MILESTONES



MILESTONES 2021-2022

- Detroit Food Commons broke ground
- White House Conference on Hunger, Nutrition and Health in September; dialogue ongoing including in Michigan
- 10 Cents a Meal funded at \$9 Million
- Updated Michigan Good Food Charter launched
- First field hearing for the 2023 Farm Bill held at MSU

POLICY CHANGES



POLICY CHANGES 2021-2022

POSITIVE

 USDA launches Increasing Land, Capital and Market Access
 Program aimed at funding local projects by traditionally underserved farmers

NEGATIVE

- SNAP work rules back in effect;
 SNAP expansion ends
- Double Up Food Bucks pause at end of 2022; limits reinstated

ANNUAL FOOD METRICS

Since 2017, DFPC has been tracking a set of **12 metrics** for the Detroit food system.

ANNUAL FOOD METRICS 2022

90%

goal reached for 30k square feet of grocery per 10k people¹

65%

of households food insecure²

37%

of households using SNAP³

13

farmers markets and farm stands¹

full-line grocery stores¹

64

~42k

school meals served each day1

43

Detroit-based growers at Eastern Market²

~36k

children enrolled in WIC program²

\$17M

school food spending²

383

community gardens³

17%

of eligible households not enrolled in SNAP³ \$500M

annual loss in grocery retail revenue³



goal reached for 30k square feet of grocery per 10k people¹



of households food insecure²

+1%

of households using SNAP³



farmers markets and farm stands¹



full-line grocery stores¹



40k

school meals served each day¹

Detroit-based growers at Eastern Market²

+1k

children enrolled in WIC program²



school food spending²

-46

community gardens³

-1%

of eligible households not enrolled in SNAP³

\$500M

annual loss in grocery retail revenue³

SOURCES: Annual Food Metrics

- 1. Detroit Food Map Initiative, 2023 (based on 30,000 sq ft of grocery available for every 10,000 people)
- 2. United Way, ALICE Report 2023
- 3. US Census Bureau American Community Survey (ACS) 2022 - 5 year estimates

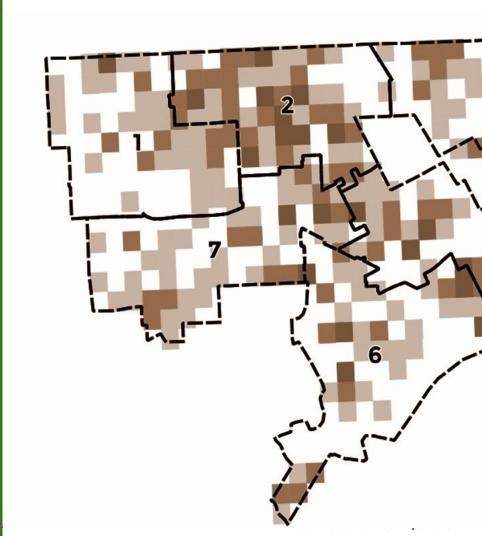
- Detroit Community
 Markets & Eastern
 Market Corporation,

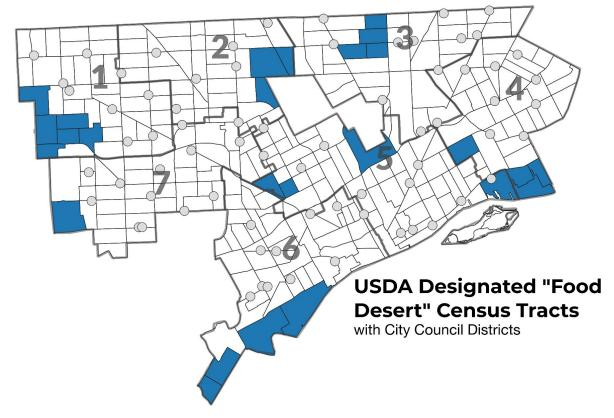
 2023
- 2. Eastern Market
 Corporation vendor
 list, 2023 & Keep
 Growing Detroit,
 Annual Report 2022
 "Grown in Detroit"
- Keep Growing Detroit, Annual Report 2022

- Detroit Food Map Initiative, 2023
- 2. Michigan Department of Health and Human Services (MDHHS), WIC Program, PedNSS Report, 2020 Includes enrollment counts for both local agencies operating in the City of Detroit: 1) Detroit Health Department; 2) Detroit Urban League
- 3. US Census Bureau
 American Community
 Survey (ACS) 2022 5
 year estimates

- 1. Detroit Public Schools
 Community District,
 Office of School
 Nutrition, 2022
 https://www.detroitk12.org/Page/7163
- 2. Detroit Public Schools Community District, FY2022, "Expenditure: Supplies) https://www.detroitk12.org/tr ansparencyreporting
- No new data

SUPPORTING MAPS & CHARTS





SOURCE: USDA Food Research Atlas, 2019

The Great Grocer Project (GGP) released its second set of scores for "Great Grocers" and named the new set of top 25 stores across the city.

Scoring will be updated on a semi-annual basis in order to track change and improvements in Detroit's grocery landscape.



SOURCE: Detroit Food Map Initiative, 2023

ACKNOWLEDGEMENTS

Suggested Citation:

Hill, Alex B. Detroit Food Metrics Report 2022. *Detroit Food Policy Council* (2023).



Alex B. Hill is a Data and Research Director and Project Director of the Detroit Food Map Initiative.

Maps, Charts, & Report Design:

Alex B. Hill

Photo Sharing:

Eastern Market Partnership

Data Sharing:

Detroit Food Map Initiative